The Early Cretaceous ammonite genus Oosterella KILIAN, 1911 in Hungary

by István FŐZY

Abstract — The Hungarian occurrence of the late Valanginian to earliest Hauterivian ammonite genus *Oosterella* is reviewed. Earlier descriptions indicated only the presence of *O. cultrata* in the Gerecse Mts. Recent observations proved that the genus is present also in the southern part of the Transdanubian Central Range, in the Bakony Mts. *Oosterella cultrata, O. cultrataeformis, O. gaudryi, O. vilanovae, O. fascigera, O. ondulata, O. begatsrensis* and a possible new species, described here as *Oosterella*. sp. 1, were documented in the Hungarian collections. Some specimens have a stratigraphic control, coming from bed-by-bed collected cephalopod assemblages. The majority of the Hungarian Oosterellidae was found in the Late Valanginian Peregrinus Zone, and a single species was described form the Uppermost Valanginian Furcillata Zone, while beds assigned to the Lower Hauterivian yielded no oosterellids.

Keywords — Lower Cretaceous, ammonite, biostratigraphy, Tethys.

FÓZY, I. (2004): The Early Cretaceous ammonite genus Oosterella KILIAN, 1911 in Hungary. — Fragmenta Palaeontologica Hungarica, 22: 51-62.

Introduction

During the revision of the Early Cretaceous ammonite assemblages of Hungary, specimens belonging to the genus *Oosterella* KILIAN, 1911 were discovered. This genus includes small to medium sized, moderately involute, ribbed, or smooth, strongly keeled ammonites with mainly Tethyan distribution. Its stratigraphic range spans from the early Late Valanginian to the earliest Early Hautervian, from the base of the Verrucosum Zone up to the Radiatus Zone. Higher records are uncertain. The bulk of the species are

Fossiliferous Valanginian deposits are known from South Hungary (Mecsek Mts) and from the Transdanubian Central Range. The localities in the Mecsek Mts yielded a Lower Valanginan fauna (representing basically the Pertransiens Zone), while the ammonite data on the Upper Valanginian (Verrucosum Zone) are very scattered and uncertain (BUJTOR 1993). As a consequence, no *Oosterellas* were reported form this part of Hungary. In contrary, specimens belonging to the genus are known from the Transdanubian Central Range (Gerecse and Bakony Mts) where the late Valanginian is relatively well represented by means of ammonites.

The Gerecse locality — Oosterellid ammonites of the Gerecse Mts (Bakony Tectonic Unit, KÁZMÉR 1986) were collected from the upper part of the Bersek Marl Formation (CSÁSZÁR 1997) in the huge open pit mine of the Bersek-hegy (GPS data: X: 47° 43' 13", Y: 18° 31' 42", Z: 338). Some specimens are from old collections, these are without stratigraphic control. Others belong to a larger fossil material, collected carefully, bed, by bed. Precise biostratigraphic informations on the stratigraphically controlled specimens are available in FŐZY & FOGARASI

typically Late Valanginian (from Peregrinus to Furcillata Zones) in age; therefore the genus has a special stratigraphic importance. For the present article, the last recommended zonal scheme of the IUGS Lower Cretaceous Ammonite Working Group (HOEDEMAEKER et al. 2003), was adopted.


The aim of the present paper is to give a detailed account on the occurrence of this important ammonite group in Hungary.

Localities

(2002, Section "C" on. table III, and fig. 4.) The majority of the Oosterellidae from the Bersek-hegy comes from the Peregrinus Zone. (This unit replaces the lower part of the Pachydicranus Zone, which was used by FŐZY & FOGA-RASI 2002.) This interval yielded, besides the vast amount of Phylloceratina and Lytoceratina, numerous specimens of the following genera: *Neolissoceras, Bochianites, Olcostephanus, Neocomites, Teschenites, Crioceratites* and *Jeanthieuloyites*.

The Bakony localities — Until now, Oosterellas were not reported from the Bakony Mts (Bakony Tectonic Unit, KÁZMÉR 1986). The only exception is a single specimen, reported by FÜLÖP (1964) as *Pseudoosterella* sp. from the Neocomian of the Lókút-hegy. A research in the old collection revealed, that specimens belonging to Oosterella spp. were collected also in the Hárskút sections (GPS data: X: 47° 09' 928", Y: 17° 47' 139", Z: 422 m). These ammonites remained undetermined or misidentified for a long time, and now are revised in this paper. A brief description and stratigraphy of the Hárskút section is given by FÜLÖP (1964, p. 92) however it is impossible to obtain precise data on the original location of the specimens described below.





Material

All specimens are only moderately well, or poorly preserved, slightly or strongly flattened internal moulds, without any remains of the shell. Most of them are incomplete. The innermost parts of the ammonites (the nuclei) are rarely and the aperture never preserved. No hints for suture line.

Many of the revised specimens were collected by the staff of the Hungarian Geological Survey, under the supervision of the late prof. FÜLÖP. Other *Oosterellas* were collectected by HANTKEN, SOMOGYI, NAGY, and FÓZY. The described and figured specimens are deposited in the Paleontological Collections of the Hungarian Geological Survey and in the Geological and Paleontological Department of the Hungarian Natural History Museum. Those from the Survey have inventory number starting with letter "K", while those from the Museum start with letter "M", or simply with the year, when the specimen was invented.

53

Systematic descriptions

Suborder Ammonitina HYATT, 1889 Superfamily Perisphictaceae STEINMANN, 1890 Family Oosterellidae BREISTROFFER, 1940

Description and remarks — Species belonging to this family show a remarkable homeomorphy to Albian and Cenomanian keeled ammonites (Brancoceratidae, Schloenbachiidae). The historical aspect of the *Oosterella* studies was reviewed by COMPANY (1987). The taxa were regarded as "incertae sedis" for a long time; later Neocomitidae connections were suggested. Today, based on suture line observations, the group has a family rank within the Perisphictaceae. As it was documented by VERMEULEN (1972) and accepted by COMPANY (1987) and REBOULET (1996) it is closely

related to the genus Paquiericeras, within Platylenticeratinea.

The family includes small to medium sized forms, with more or less compressed whorl section, steep umbilical wall, and flat or slightly concave sides. Some species (*O. cultrate, O. cultrataeformis, O. fascigera*) are always strongly ribbed, others (group of *O. gaudryi*) could be well ornamented to nearly smooth, while *O. begastrensis* is completely unornamented. Ribbing is built up by blunt, quite irregular single or fasciculate ribs, branching from periumbilical nodules or not. All species are keeled.

Genus Oosterella KILIAN, 1911

Type species: Ammonites cultratus D'ORBIGNY, by subsequent designation of ROMAN (1938).

Description and remarks — The poorly known and not clearly defined genus *Pseudoosterella* SPATH, 1924 can be regarded as a possible synonym of KILIAN's genus. Therefore, *Oosterella* seems the only genus of its family.

As it was demonstrated by REBOULET (1996) the genus shows explicit dimorphism. Similarly to many other cases, the presence of dimorphism seems to be indisputable, but matching the micro- and marconcochs, described under different specific names, seems to be problematic. The small microconchs have wider umbilicus and a keel which can be surrounded by two more or less developed grooves. The medium sized macroconch have a narrower umbilicus and a sharp keel, which is not bordered by grooves, at least not on the adult body chamber.

Oosterella cultrata (D'ORBIGNY, 1841)

(Plate I: 6, 14, 15; Plate II: 2, 3)

	1841: Ammonites cultratus. — D'ORBIGNY, p. 145, pl. 46, figs. 1, 2.
	1914: Schloenbachia (Nicklesia) cultrata D'ORBIGNY — SOMOGYI, p. 341
	1942: Oosterella cultrata D'ORBIGNY — WEBER, p. 275, pl. 16, fig. 1.
non	1958: Oosterella cultrata D'ORBIGNY — FÜLÖP, pl. 5, fig. 4. (= Oosterella cultrataeformis)

\Leftarrow

Explanation to Plate I

1-2 Oosterella gaudryi (NICKLES, 1892); (M. 2002. 166) — ×1; both from Bed 249, Section "C" of the Bersek-hegy, Peregrinus Zone.

3 Oosterella gaudryi (NICKLES, 1892); (M.2002.168) — ×1; Bed 252, Section "C" of the Bersek-hegy, Peregrinus Zone.

4 **Oosterella gaudryi (NICKLES, 1892);** (M.2002.164) — ×1; Bed 255, Section "C" of the Bersek-hegy, Peregrinus Zone.

5 Oosterella cultrataeformis (UHLIG, 1882); (2004. 58.1) — ×1; Bed 10, Bersek-hegy, described in FÓZY (1995), Late Valanginian.

6 Oosterella cultrata (D'ORBIGNY, 1841); (M.2002.161) — ×1; Bed 245, Section "C" of the Bersek-hegy, Peregrinus Zone.

7 Oosterella fascigera THIEULOY & BULOT, 1992; (2004. 57.1) — ×1; from loose, possibly from the Bersek-hegy, ×1

10 Obteretu degusterists Company, 1967, (K 13222) — ×1; from the same locality as for Figure 6–9.

11 Oosterella cf. ondulata REBOULET, 1996; (M.2002.167) — ×1; Bed 255, Section "C" of the Bersek-hegy, Peregrinus Zone.

12 Oosterella begastrensis COMPANY, 1987; (K 15224) — ×1; Hárskút, Édesvízmajor, labelled as section HK-27/1/2.

13 Oosterella sp.; (K 15221) — ×1; Hárskút, labelled as Édesvíz section, Bed 58.

14-15 Oosterella cultrata (D'ORBIGNY 1841); (M. 2002. 162) - ×1; Bed 240, Section "C" of the Bersek-hegy, Furcillata Zone.

 ^{8–9} Oosterella begastrensis COMPANY, 1987; (K 15223) — ×1; Hárskút, Közöskúti-árok, Section HK-123, beds 20–26, Late Valanginian.
 10 Oosterella begastrensis COMPANY, 1987; (K 15222) — ×1; from the same locality as for Figure 8–9.

Főzy

- v.,? 1968: Oosterella cultrata (D'ORBIGNY) NAGY, p. 44.
- non 1981: Oosterella aff. cultrata (D'ORBIGNY) KEMPER et al., p.302, pl. 37, figs. 9–10 (cited here as Oosterella sp. 1.).
- 1987: Oosterella cultrata (D'ORBIGNY) COMPANY, p. 191, pl. 13, figs. 19, pl. 19, fig. 27.
- pars 1996: Oosterella cultrata (D'ORBIGNY) REBOULET, p. 142, pl. 27, figs. 7–17.
 2001: Oosterella cultrata (D'ORBIGNY) WIPPICH, p.65, pl. 6, figs. 1–3., pl. 26, fig. 3.
 2002: Oosterella cultrata (D'ORBIGNY) FÓZY & FOGARASI, p. 306.

Material — Specimens (M. 2002. 161, M 2002. 162) from the Bersek-hegy (Gerecse Mts) section "C", beds 240 and 245 and also from loose (K 908, K 909, K 1288) and one from the nearby Nyagda valley (K 2097).

Description and remarks — O. cultrata is a classic species, easy to recognise, because it has blunt, coarse regular ribbing, without strong nodules and constriction. Specimen M. 2002. 162. (Plate I: 14–15) is an almost complete macroconch, possibly close to the adult stage. It features minimum deformation, which is exceptional in the Hungarian material. It has flat sides, narrow umbilicus with steep umbilical wall, broad venter with a strong keel which shows hints of undulation. Specimen M. 2002. 161. (Plate 1: 6) is a small, evolute fragment only, displaying the typical broad, flattened ribs arising from slight periumbilical strengthenings. The keel is bordered by two grooves. Possibly a microconch.

Specimens K 908, K 909 and K 1288 (two of them are figured on Plate II.) have coarse, widely spaced regular ribbing resembling to that of the holotype. The Nyagda specimen (not figured here) is more densely and irregularly ribbed. The specimen described by NAGY 1968, (M. 67. 19) is a small piece of *Oosterella* sp. unsuitable for precise identification.

O. cultrata is close to *O. cultrataeformis*, having strong constrictions. Microconchs can be misinterpreted as *O. gaudryi*, because of the large intraspecific variability of the latter.

Distribution — It appears probably in the upper part of Peregrinus Zone and enters into the Lowermost Hauterivian. The Hungarian specimens, those which have a startigraphic control, were collected from the beds assigned to the Peregrinus and Furcillata Zones. Known from the Mediterranean realm.

Oosterella cultrataeformis (UHLIG, 1882)

(Plate I: 5; Plate II: 6, 7; Plate III: 1, 2)

1882: Schloenbachia cultrataeformis n. f. — UHLIG, p. 381, pl. 4, fig. 1, 2.

1958: Oosterella cultrata D'ORBIGNY — FÜLÖP, pl. 5, fig. 4.

1976: Oosterella cultrataeformis (UHLIG) — MANDOV, p. 84, pl. 19, fig. 3.

1993: Oosterella cultrataeformis (UHLIG) — AUTRAN, pl. 3, fig.1.

1996: Oosterella cultrataeformis (UHLIG) — REBOULET, p. 144, pl. 27, figs. 1-6

2002: Oosterella cultrataeformis (UHLIG) — FŐZY & FOGARASI, p. 306.

2003: Oosterella cultrataeformis (UHLIG) — BUSNARDO et al., p. 47, pl. 2, fig. 10.

Material — Four specimens are available from the Bersek-hegy section "C", from beds 258, 252 and 248 (M. 2002. 158, M. 2002. 159, M. 2002. 160). A further specimen (2004. 58. 1) is from the same locality; but from bed N_{2} 10 of a different (parallel) section (FŐZY 1995, p. 11, without specifying the species).

Description and remarks — The four specimens from section "C" are macroconchs, two of them are relatively well preserved. Specimen from bed $N_{\rm P}$ 252. (Plate 3, Figs. 1, 2) is supposedly close to the adult stage. It has flat sides, shallow umbilicus, but steep umbilical walls, close to the perpendicular, especially on the last two whorls. Its ribbing is irregular; the clear constrictions are moderately strong. The fragmentary specimen from \Rightarrow bed \mathbb{N}_{2} 10, (Plate I: 5) is a microconch, or the inner part of a macroconch.

The specimen figured by FÜLÖP (1958) was not available during this revision.


The closest species is O. *cultrata*, which has no constrictions.

Distribution — Possibly the same, or close to *O. cultrate.* As it was pointed out by REBOULET (1996), UHLIG's species appears higher in the succession (in the latest part of the Trinodosum Zone) then *O. cultrata*, (which starts in the middle part of the same zone). The Hungarian specimens come from beds assigned to the Peregrinus Zone. Known from the Mediterranean realm.


Explanation to Plate II

- 1 Oosterella fascigera THIEULOY & BULOT, 1992; (K 1290) ×1; Bersek-hegy, Late Valanginian.
- 2 Oosterella cultrata (D'ORBIGNY, 1841); (K 1288) ×1; Bersek-hegy, Late Valanginian.
- 3 Oosterella cultrata (D'ORBIGNY, 1841); (K 908) ×1; Bersek-hegy, Late Valanginian.
- 4 Oosterella fascigera THIEULOY & BULOT, 1992; (K 934) ×1; Bersek-hegy, Late Valanginian.
- 5 Oosterella sp 1.; (K 936) ×1; Bersek-hegy, Late Valanginian.
- 6-7 Oosterella cultrataeformis (UHLIG, 1882); (M.2002.159) ×1; Bed 258, Section "C" of the Bersek-hegy, Peregrinus Zone.
- 8–9 Oosterella vilanovae (NICKLES, 1892); (K 139) ×2; Nyagda-völgy, Late Valanginian, holotype of *Schloenbachia* (*Nicklesia*) *Hantkeni* SOMOGYI, 1914 (enlarged).

54



Főzy **Plate III**



Oosterella gaudryi (NICKLES, 1892)

(Plate I: 1-4)

1892: Mortoniceras Gaudryi n. sp. - NICKLES, p. 188, pl. 7, figs 1-3, pl. 8, fig. 1. 1892: Mortoniceras Vidali n. sp. - NICKLES, p. 196, pl. 7, fig. 10, pl. 8. fig. 7. 1892: Mortoniceras Fischeri n. sp. — NICKLES, p. 191, pl. 7, fig. 11, pl. 8, fig. 2. 1892: Mortoniceras Garciae n. sp. — NICKLES, p. 193, pl. 7, figs 8, 9, pl. 8, figs 4, 5.. 2 Ş 1901: Mortoniceras cf. Gaudryi NICKLES - SAYN, p. 25, pl. 2, fig. 14. 1914: Schloenbachia (Nicklesia) n. sp. ind. - SOMOGYI, p. 342, pl. XII, figs 5, 6. 1964: Pseudoosterella sp. - FÜLÖP, p. 173, pl. XXI, fig. 2. 1970: Oosterella gaudryi (NICKLES) — MEMMI, p. 148, pl. 8, fig. 4. 1970: Oosterella vidali (NICKLES) — MEMMI, p. 148, pl. 8, fig. 5. 1987: Oosterella gaudryi (NICKLES) - COMPANY, p. 192, pl. 13, figs 15-17, pl. 19, fig. 26. 1990: Oosterella aff. gaudryi (NICKLES) - THIEULOY et al., p. 76, pl. 5, figs 2, 3. 1996: Oosterella gaudryi (NICKLES) - REBOULET p. 139 (only those described as microconchs). pars 1994: Oosterella cf. gaudryi (NICKLES) - AVRAM, pl. 1, fig. 4. 1997: Oosterella gaudryi (NICKLES) — FARAONI et al, pl. 7, figs 5.6, pl 8. figs 4-7. 2000: Oosterella gaudryi (NICKLES) - VAŠIČEK & FAUPL, p. 596, pl. 1, figs 10-12. 2002: Paquiericeras spp. - FŐZY & FOGARASI, p. 306. 2002: Oosterella gaudryi (NICKLES) - FŐZY & FOGARASI, p. 306. 2003: Oosterella gr. gaudryi (NICKLES) - BUSNARDO et al., p. 47, pl. 2, figs 5, 7, 8.

Material — Six specimens from the Bersek-hegy, section "C", from beds 257, 255, 252, 249 (M. 2002. 164 – M. 2002. 166, M. 2002. 168, M. 2002. 169)

Description and remarks — As it is inferred from the list, some of the small sized forms of NICKLES can be possibly united under the name *O. gaudryi*. The ornamentation of this species varies from strongly ribbed, tuberculated (Plate I: 4) to nearly smooth (Plate I: 1–3) with all intermediate forms. Earlier, the nearly smooth forms (M. 2002. 168.–169.), which have only minute periumbilical tubercles, were misidentified as *Paquiericeras* (FŐZY & FOGARASI 2002, Tab. III). REBOULET (1996) suggested, that these small sized, evolute ammonites are microconch pairs of *O. fascigera*, a medium-size ammonite, described by THIEULOY & BULOT (1992). It seems that the stratigraphic range of *O. fascigera* do not cover the whole distribution of *O. gaudryi*, therefore in the present paper they are described under separate specific names.

Distribution — REBOULET (1996) described *O. gaudnyi* from the middle part of the Upper Valanginian (late Verrucosum Zone – early Trinodosum Zone), but the species appear probably also in higher levels. The Hungarian specimens were found in beds assigned to the Peregrinus Zone. Known from the Mediterranean Realm.

Oosterella cf. vilanovae (NICKLES, 1892) (Plate II: 8–9)

1892: Mortoniceras Vilanovae n. sp. - NICKLES, p. 192, pl. 7, fig. 7, pl. 8, fig. 3.

- 1914: Schloenbachia (Nicklesia) Hantkeni n. sp. SOMOGYI, p. 341.
- ? 1987: Oosterella vilanovae (NICKLES) COMPANY, p. 193. pl. 13, fig. 18, pl. 19, fig. 25.
- ? 1990: Oosterella vilanovae (NICKLES) THIEULOY et al., p. 75, pl. 5, fig. 1.
- ? 1997: Oosterella vilanovae (NICKLES) FARAONI et al., pl. 8, figs. 8, 12.

Material — A single specimen (K 139), holotype of *Schloenbachia* (*Nicklesia*) *Hantkeni* SOMOGYI, 1914, figured here for the first time.

Description and remarks — The specimen was described, but not illustrated, by SOMOGYI. It is a fragmentary internal mould, featuring a moderate deformation. The umbilical wall is steep, the flanks are gently convex, the ventro-lateral edge is rounded, the ventral side is broad. In the middle there is a strong and thick, low (?possibly broken off) keel, surrounded by wide grooves. The innermost whorls have strong, thick, rectiradiate simple ribs, which become bifurcating at about 7 mm of diameter. On the last (broken) \Leftarrow

whorl of the specimen the ribs are still thick, but slightly flexuous, bending forward. The biplicate and/or triplicate ribs araise from periumbilical swellings.

The species is close to other small sized, variable species of NICKLES, which are generally listed as "gr. gaudryi". On the other hand, COMPANY (1987) separated gaudryi and vilanovae, and at the same time the species vidali and stevenini were listed under the name O. vilanovae. Indeed, vilanovae has a more inflated whorl section, a broader venter which makes the difference. More complete material is needed to form a more established opinion on the relation between the small oosterellids, described under different names.

Explanation to Plate III

1-2 Oosterella cultrataeformis (UHLIG, 1882); (M.2002.158) — ×1; Bed 252, Section "C" of the Bersek-hegy, Peregrinus Zone.
 3 Oosterella sp. 1; (K 2212) — ×1; Bersek-hegy, Late Valanginian.

Distribution — In accordance with the problematic taxonomy, the distribution of the species is also dubious. The poorly preserved Italian specimens of FARAONI et al. (1997) were recorded from the Late Valanginian Pachy-

dicranus Zone, and COMPANY (1987) suggested a similar interval. The figured Hungarian ammonite was found in the late Valanginian part of the Bersek Marl Formation, without any startigraphic control.

Oosterella fascigera THIEULOY & BULOT, 1992

Főzy

(Plate I: 7; Plate II: 1, 4; Plate IV: 1)

1992: Oosterella fascigera nov. sp. — THIEULOY & BULOT, p. 89, pl. 1, figs. 1–4, pl. 2. figs. 3, 4. pars 1996: Oosterella gaudryi (NICKLES) — REBOULET, p. 139. (only those described as macroconchs)

Material — Three fragmentary specimens from the old Bersek-hegy collection of the Survey (K 912, K 934, K 1290), and one more specimen from the collection of the Hungarian Natural History Museum (2004. 57. 1).

Description and remarks — The museum specimen (Plate I: 7), labelled as "from the Valanginian grey marl", collected by NAGY, is probably also from the Bersek-hegy. This broken ammonite is rather evolute, the flanks are very flat, however it suffered also from pressure. The ornamentation consists of blunt, flat, distant ribs, arising from small periumbilical swellings, which tend to be smooth on the middle part of the flank. The type of ribbing is especially close to the specimens, figured by THIEULOY & BULOT (1992) on Plate 1. fig. 3, and by REBOULET (1996) on Plate 28. fig. 14. The fragment shows the trace of the keel, which was broken off.

The two smaller specimens (Plate II) from the Survey collection originally determined as ?*Oosterella* sp. and *Neocomites* aff. *regalis*, may represent the middle stage of *O. fascigera*. Both specimens still have the keel, which turns

into a high and sharp ventral element on the adult body chamber. The large specimen on Plate IV, originally labelled as *Substeuroceras* sp. (a non-European ammonite with tabulate venter) is close to the holotype, but more densely ribbed. It possibly represents the fully grown stage. Flanks are very flat, probably also flattened. Most of the ventrolateral part is broken off, but the fragments still bear the traces of a fine keel in certain sections.

The species was chosen as the macroconch pair of *O*. *gaudry* by REBOULET (1996), a point of view, not adopted here.

Distribution — O. fascigera was described from the V. peregrinus and O. nicklesi horizons of the Verrucosum and Trinodosum Zones (today: Peregrinus Zone). It is worth mentioning that the "oosterellid-rich" section "C" of the Bersek-hegy, yielded no O. fascigera. All specimens were discovered in earlier collections from the same locality. Known only from a few areas of the Mediterranean region.

Oosterella begastrensis COMPANY, 1987

(Plate I: 8–10, 12)

v. 1964: Neolissoceras salinarium (D'ORBIGNY) — FÜLÖP, p. 92.
1987: Oosterella begastrensis nov. sp. — COMPANY, 194, pl. 13, figs. 20, 21.
1995: Oosterella begastrensis COMPANY — REBOULET, p. 138, pl. 28, fig. 25.
1997: Oosterella begastrensis COMPANY — FARAONI et al., p. 78, pl. 6, fig. 16.

Material — Three specimens from the Hárskút sections (Bakony Mts) (K 15222, K 15223, K 15224)

Description and remarks — All specimens are strongly flattened and deformed. The internal moulds are completely smooth. The ventral keel can be traced at least partially, that is probably the reason why one of the specimens was determined and listed as *N. salinarium* by A. HORVÁTH (in FÜLÖP 1964). Indeed, *O. begastrensis* has a more opened umbilicus, than the Lower Valanginian species of D'ORBIGNY. The species of COMPANY shows a close affinity to the smooth forms of *Paquiericeras*, but the latters have fascigate, sharp venter, unlike *O. begastrensis*, which bears the keel surrounded by flat shoulders.

Distribution — *O. begastrensis* is a poorly known ammonite. The type was described from the Verrucosum Zone (COMPANY, 1987). REBOULET (1996) indicated the species from the middle part of the same zone, as the first stock of \Rightarrow the *Oosterella* linage. The species was collected also from early late Valanginian marls from Mexico (Taraises Formation, Durango Sate, personal observations). It is worth mentioning that *O. begastrensis* in Mexico, unlike in Spain, France and Hungary was found together with medium sized, strongly ribbed *Oosterellas*, of the *cultrata* group.

According to the labels of the Hungarian specimens, they were found in Hárskút-Közöskút ravine, from sections HK-27, and HK-123. Although bed numbers are also indicated (see figure captions of the illustrated ammonites), however the precise stratigraphic positions of the specimens remained uncertain, because of the lack of detailed documentation of the collecting. Most probably they come from beds above strata containing *Olcostephanus drumensis*, and numerous neocomitids close to the *campylotoxus* group, representing early late Valanginian (possibly Verrucosum Zone) age.



Oosterella cf. ondulata REBOULET, 1996

(Plate I: 11)

1996: Oosterella ondulata nov. sp. - REBOULET, p. 145, pl. 28, figs. 1-8, pl. 29. figs. 1-2.

1997: Oosterella ondulata REBOULET — FARAONI et al., pl. 7, figs. 13, 14. 2002: Paquiericeras mourrei VERMEULLEN — FÓZY & FOGARASI, p. 306. 2002: Oosterella ondulata REBOULET — VAŠICEK, p. 188, pl. 1, fig. 1.

Material — A single, poorly preserved fragment form the Bersek-hegy, bed N_{P} 255. (M. 2002. 167)

Description and remarks — O. *ondulata* is a recently described, little known ammonite. The Hungarian specimen is a very poor fragment, with flat side, the characteristic ornamentation around the ventrolateral border and with traces of a fine keel. Comparing the specimen with the type

material, we can conclude that the Hungarian specimen is possibly a fragment of an adult? microconch.

Distribution — The species was described form Late Valanginian (Furcillata Horizon) to basal Hauterivian (Radiatus Zone) deposits. The Bersek specimen was found in a deeper level, in a bed assigned to the Peregrinus Zone. Known from a few Mediterranean localities.

Oosterella sp. 1

(Plate II: 5; Plate III: 3)

? 1981 Oosterella aff. cultrata (D'ORBIGNY) — KEMPER et al., p.302, pl. 37, figs 9–10.

Material — Two specimens from the Gerecse Mts (K 936, K 2212).

Description and remarks — Both fragments are poorly preserved whorl pieces. The umbilical parts are not preserved. The flanks arte flat, probably also flattened, convex, forming a sharp, highly keeled venter, without venrolateral edge. The ribbing is uniform, regular (unlike in most species within the family), built up by simple, flexuous ribs. The form is close to *O. cultrata*, but has a more regular and more closely spaced ribbing, and has no (or possibly only a few) secondary ribs. Resembles also *O. fascigera*, but the latter has more rigid ribs arising from umbilical bundles, making the ribbing "fasciculate". The Bersek specimens are also close to the forms described by KEMPER et al. (1981) from Germany. *Oosterella* sp. 1 may represent a new form, however the known material is insufficient to give a detailed description of a new species.

Distribution — The exact stratigraphic position of the specimens is unknown, but they definitely came from the Late Valanginian part of the Bersek Marl Formation. The German specimen originates form the Crassus Zone. The latter occurrence has a special paleobiogeographic importance, since it is from the Subboreal Province.

as O. cultrata. That one from the Bakony Mts belongs

probably to the O. ondulata/fascigera group. Due to the

Distribution — All the specimens come from late

poor state of preservation not too much can be said.

Oosterella sp. indet. (Plate I: 13)

Material — Strongly deformed, subsolved and/or fragmentary specimens from the Gerecse Mts (M. 67. 19, M. 2002. 163, K 1289) and the Bakony Mts (K 15221).

Description and remarks — Specimens from the Gerecse Mts may belong to *O. cultrata*, or *O. ultrataeformis*. One of them (M. 67.19) was described by NAGY (1968)

Distribution of the genus Oosterella

Valanginian deposits.

As a summary of the record on the occurrence of genus *Oosterella*, we can conclude, that this moderately frequent genus has a Tethyan distribution. It is best known from Late Valanginian to earliest Hauterivian rocks of the Mediterranean Region. It was reported from the Subbetics (Spain) (COMPANY 1987), from the Vocontian Basin (South-East of France) (THIEULOY et al. 1990, REBOULET 1996), from the Ultrahelvetic, External Prealps (Switzerland) (BUSNARDO et al. 2003), from the Northern Calcareous Alps (Austria) (WEBER 1942, VAŠICEK & FAUPL 2000), from the Apennines and from the Southern Alps (Italy) (FARAONI et al. 1997), from the Western Carpathians, (VAŠICEK 2002), from the Southern Carpathians (AVRAM 1994), from the Balkan (MANDOV 1976), from northern Africa (Tunisia and

Morocco) (MEMMI 1970, WIPPICH 2001), and also from the Transdanubian Central Range (Hungary). It seems that the representatives of the genus are more abundant in basin deposits, then in the platform or slope environments.

It appears also in North of Germany (KEMPER et al., 1981) making a possible correlation towards the North-West European Region. Since *Oasterella* is known also from Mexico (personal observations), and furthermore the genus was also reported from Columbia (WRIGHT et al., 1994, p. 42.) the Neuquen Basin (Argentina) (AGUIRRE–URRETA & RAWSON 1996), the genus is a possible correlation tool for later paleobiogeographic studies and for long distance correlation.

As it was already documented, Oosterella is basically a late

?

60

Valanginian genus. Some species appear also in the earliest Hauterivian (basal Radiatus Zone) deposits. REBOULET (1996) indicated the taxa higher in the succession, also from the Loryi Zone. These occurrences are waiting for further confirmation, and the Oosterellidae record of this level needs a further study on species level as well.

* * *

Acknowledgements — O. SZIVES (Hungarian Natural History Museum), J. KLEIN (University of Leiden) and M. COMPANY (University of Granada) are especially thanked for providing literature and also for consulting on ammonite taxonomy and biostratigraphy. C. GONZALEZ–ARREOLA, A. B. VILASENOR and R. BARRAGAN (Universidad Autonoma de Mexico) are thanked for providing access to the Valanginian ammonite material and field exposures in Mexico. The study has been sponsored by the Hungarian Scientific Research Found (OTKA), project №: 34208, and also by the Hungarian–Mexican Scientific Bilateral Cooperation in 2000–2003.

References

- AGUIRRE–URRETA, M. B., & RAWSON, P. (1996): Oosterella (Ammonoidea, Early Cretaceous) from the Neuquén Basin, Argentina. — Neues Jahrbuch für Geologie und Palaeontologie, [Monatshefte], 8: 453–460.
- AUTRAN, G. (1993): L'evolution de la marge Nord-Est Provencale (Arc de Castellane) du Valanginien moyen à l'Hauterivien à travers l'analyse biostratigraphique des series de la région de Peyroules: series condensées, discontinuités et indices d'une tectogènese distensive. Paléobiologie. — Annales du Museum d'Histoire Naturelle de Nice, 10: 1–238, pls 1–13.
- AVRAM, E. (1994): Lower Cretaceous (Valanginian–Early Aptian) ammonite succession in the Svinita region (SW Romania). — Géologie Alpine, Mémoires 20: 113–167, pls 1–20.
- AVRAM, E., GRADINARU, E. (1993): A Peculiar Upper Valanginian Cephalopod Fauna from the Carpathian Bend (Codlea Town Area, Romania): Biostratigraphic and Paleobiographic implications. — Jabrbuch der Geologische Bundesanstalt, **136**(4): 665–700, pls 1–20.
- BREISTROFFER, M. (1940): Révision de Ammonites du Vraconien de Salazac (Gard) et considérations générales sur ce sous-étage albien. — Travaux du Laboratoire de Gélogie de la Faculté des Sciences de l'Université de Grenoble, 22: 71–171.
- BUJTOR, L. (1993): Valanginian ammonite fauna from the Kisújbánya Basin (Mecsek Mts, South Hungary) and its palaeobiogeographical significance. — Neues Jabrbuch für Geologie und Paläontologie, [Abhandlungen], 188(1): 103–131, fig. 11.
- BUSNARDO, R., CHAROLLAIS, J., WEIDMANN, M. & CLAVEL, B. (2003): Le Crétace inférieur de la Veveyse de Chatel (Ultrahelvétique des Préalpes externes; canton de Fribourg, Suisse). — Revue de Paléobiologie, 22(1): 1–174, pls 1–32.
- COMPANY, M. (1987): Los ammonites del Valanginense del sector oriental de las Cordilleras Beticas (SE de Espagne). — Tesis Doctoral de Universidad de Granada, pp. 294. Granada, pls 1–19.
- CSÁSZÁR, G. (Ed.) (1997): Basic Lithostratigraphic Units of Hungary. Charts and short descriptions. — Hungarian Geological Institute, Budapest, pp. 114.
- FARAONI, P., FLORE, D., MARINI, A., PALLINI, G., PEZZONI, N. (1997): Valanginian and early Hauterivian ammonite successions in the Mt Catria group (Central Apennines) and in the Lessini Mts (Southern Alps), Italy. — *Paleopelagos*, 7: 59–100, pls 1–10.
- FÓZY, I. (1995): A gerecsei Bersek-hegy alsó kréta ammonitesz rétegtana. [Lower Cretaceous ammonite biostratigraphy of the Bersek Hill (Gerecse Mts)] — *Általános Földtani Szemle* 27: 7–14. (in Hungarian)
- FÓZY I., & FOGARASI A (2002): A gerecsei Bersek-hegy törmelékes sorozatának tagolása az alsó-kréta ammoniteszfauna és a nannoplankton flóra alapján. [The Lower Cretaceous biostratigraphy of the Bersek Hill (Gerecse Mts, Transdanubian Range) on the basis of the ammonite fauna and nannofossil flora] — *Földtani Közlöny*, **132**(3–4): 293– 324, fig 5. (in Hungarian with English abstract).
- FÜLÖP J. (1958): Die kretazischen Bildungen des Gerecse-Gebirges. Geologica Hungarica, [Geologica], 11: 1–124. pls 1–13.
- FÜLÖP, J. (1964): Unterkreide-Bildungen (Berrias–Apt) des Bakonygebirges. — Geologica Hungarica, [Geologica], 13: 1–193, pls 1–31.
- HOEDEMAEKER, P. J., REBOULET, S., AGUIRRE–URRETA, M., ALSEN, P. AOUTEN, M., ATROPS, F., BARRAGAN R., COMPANY, M., GONZALES, C., KLEIN, J., LUKENEDRE, A., PLOCH, I., RAISOSSADAT, N., RAWSON, P., ROPOLO, P., VAŠICEK, Z., VERMEULEN, J., & WIPPICH, M. (2003): Report on the 1st International Workshop of the IUGS Lower Cretaceous Ammonite Working Group, the Kilian Group (Lyon, 11 September 2002). Cretaceous Research, 24: 89–94.

- HYATT, A. (1899): Genesis of Arietidae. Smithsonian Contribution to Knowledge, 673: xi + 238 pp., 14 pls.
- KÁZMÉR, M. (1986): Tectonic units of Hungary: Their boundaries and stratigraphy (A bibliographic guide). — Annales Universitatis Scientiarum Budapestinensis, [Sectio Geologica] 26, 45–120.
- KEMPER E., RAWSON P. & THIEULOY J. P. (1981): Ammonites of Tethyan ancestry in the early Lower Cretaceous of north-west Europe. — *Paleontology*, 24: 251–311.
- MANDOV, G. (1976): L'étage Hauterivien dans les Balkanides Occidentales (Bulgarie de L'Ouest) et sa faune d'ammonites. — Annuaire de l'Université de Sofia, 67: 11–99. figs 1–8, pls 37–47.
- MEMMI, L. (1970): Remaques sur les Osterella (Ammonoidea) du <<sillon tunisien>> oriental. — Bulletin Société géologique de France [7], 12(1): 146–150, pl. 1.
- NAGY, I. Z. (1968): Unterkretazische Cephalopoden aus dem Gerecse-Gebirge II. — Annales historico-naturales Musei nationalis hungarici, Pars Mineralogica et Palaeontologica, 60: 41–60, pls 1–3.
- NICKLES, R. (1892): Recherches géologiques sur les terrains secondaires de la province d'Alicante et du sud de la Province de Valance. — *Annales Hébert*, 1: 1–219, pls 7–8.
- D'ORBIGNY, A. (1840–42): Paléontologie française. Terrains crétacés. I. Cephalopods. — Masson, Paris, pp. 662, pls 1–148.
- REBOULET, S. (1996): L'evolution des ammonites du Valanginien– Hauterivien inférieur du bassin vocontien et de la plate-forme provencale (Sud-Est de la France): relations avec la stratigraphie séquentielle et implications biostratigraphiques. — Documents des Laboratoires de Géologie Lyon, 137: 1–371, pls 1–38.
- ROMAN, F. (1938): Les ammonites jurassiques et crétacees. Masson et Cie, Paris, pp. 154.
- SAYN, G. (1901): Les Ammonites pyriteuses des marnes valangiennes du Sud-Est de la France. — Mémoires de la Société géologique de France, [Paléontologie]. 23: 28–66, pls. 1–10.
- SOMOGYI, K. (1914): Das Neokom des Gerecsegebirges (Die Fauna der Neokomschichten). — Mittheilungen aus dem Jahrbuch der kaiserliche und koenigliche ungarische geologische Anstalt, 22: 305–370, pls 11–13.
- SPATH, L. F. (1924): On the ammonites of the Speeton Clay and subdivisions of Neocomian. — *Geological Magister*, 61: 73–89.
- STEINMANN, G. (1890): In STEINMANN G. & DÖDERLEIN, L.: Elemente der Palaeontologie. — Leipzig, 1–848.
- THIEULOY, J. P., FUHR, M., & BULOT, L. (1990): Biostratigraphie du Crétacé inférieur de l'Arc de Castellane (S.E. de la France). 1: Faunes d'ammonites du Valanginien supérieur et âge de l'horizon dit de "La Grande Lumachelle". — Géologie Méditeranéenne 17(1): 55–99, pls 1–6.
- THIEULOY, J. P., et BULOT, G. L (1992): Ammonites du Crétacé inferieur du Sud-Est de la France: 1. Nouvelles espéces a valeur stratigraphique pour le Valanginien et l'Hauterivien. — Géologie Alpine, 68: 85–103.
- UHLIG, V. (1882): Zur Kentniss der Cephalopoden der Rossfeldschichten. — Jahrbuch der kaiserliche und königliche geologische Reichsanstalt, 32: 373–396, 4 pls.
- VAŠICEK, Z. (2002): Lower Cretaceous Ammonoidea in the Podbranc quarry (Pieniny Klippen Belt, Slovakia). — Bulletin of the Czech Geological Survey, 77, 3: 187–200, 3 pls.
- VAŠICEK, Z. & FAUPL, P. (2000): Zur Biostratigraphie der Schrambachschichten in der Reichraminger Decke (Unterkreide, oberösterreichische Kalkalpen). — Abhandlungen der geologischen Bundesanstalt, 56(2): 593–624, 6 pls.

62

- VAŠICEK, Z., MICHALIK, J. (1986): The Lower Cretaceous ammonites of the Manin unit (Mt. Butkov, West Carpathians). - Geologica Carpathica, 37(4): 449-481. 6 pls.
- VERMEULEN, J. (1972): Contribution a l'étude du genre Paquiericeras SAYN 1901. — Annales du Musém d'Historie Naturelle de Nice, 1: 41-44, pls 1-2.
- WEBER, E. (1942): Ein Beitrag zur Kenntnis der Rossfeldschichten und ihrer Fauna. — Neues Jahbuch für Mineralogie und Paläontologie, [B], 86: 247–281, pls 12–16.

Author's address:

- Dr. István FŐZY
- Geological and Palaeontological Department
- Hungarian Natural History Museum
- Map: Budapest, VIII, Ludovika tér 2 Mail: 1431 Budapest, pf. 137

 - Hungary
- E-mail: fozy@nhmus.hu

- WIPPICH, M. G. E. (2001): Die tiefe Unter-Kreide (Berrias bis Unter-Hauterive) im Südwestmarokkanischen Becken: Ammonitenfauna, Bio- und Sequenzstratigraphie. - Vergelegt von MAX G. E. WIPPICH, Bochum, 1-142, pls 1-43.
- WRIGHT, C. W., CALLOMON, J. H., & HOWARTH, M. K. (1994): Treatise on Invertebrate Paleontology Part L, Mollusca 4, revised, Vol. 4: Cretaceous Ammonoidea. - The Geological Society of America Inc. & University of Kansas, Boulder, Colorado, and Lawrence, Kansas, 1-362.